PALOMA HOTELS

HELLO HAPPY







Slide Group	Name	Dimensions
Family Slide		(900x3000mm) (Big Hole Ø2800 mm 81,37 m + 11,76 m.

Description

This exciting new attraction features a daring 40-degree sloped entrance and a unique, parabolic design, that creates an illusion that adds to the adrenalin filled experience. As a result, thrill-seekers young and old alike will experience in totally new riding experience never before seen in a family-styled waterslide. Surf Safari®'s exhilarating trip results from its stream-lined, parabolic bowl-shaped design which speeds four-person rafts through twists and turns, as the unexpected changes in momentum that will send hearts pounding before riders splash into pool or run-out exits. The unique slide path gives riders a longer voyage compared to other slides with similar offerings.

Our Surf Safari® primary features are
High capacity (four-person rafts)
Unique geometrical shape
Stream-lined design
Slider returns to its point of origin.
Waterfall feature
Long ride path
Parabolic form
Pool exit
Fully closed tunnel version




Slide Group	Name	Dimensions	Description
Family Slide	Rafting Slide	(800x1400mm) Lenght:129,85 m.	Rafting Slide is the type with a radius of 800 x1400 mm. Our design of rafting slide has open and close tube slides that offers an unforgettable ride experience. You will discover something new and exciting at every corner. Friends, spouses, and parents can experience the joy of sliding all together and laughter will be heard all around the park. It is a good alternative for those who find Tsunami & Space Hole too exciting & also for those who do not prefer covered slides like Black Hole.



Slide Group	Name	Dimensions	Description
Extreme Slides	Space Shuttle	(122,81m. Black Hole Ø1400mm)	This new adrenaline waterslide offers an exciting ride path. The main features are its design configuration, unique form and ride path. With its open and and enclosed parts the adrenaline ends with a splash pool drop.









OUR RACER SLIDE PROVIDES VR TECHNOLOGY


Our Racer Slide has "Splash VR", the first technology solution that deploys a virtual-reality experience for waterpark guests without impacting the structure of existing waterslides.

SLIDING DEEP INTO A LOST WORLD


When guests wore their VR headwear and begin their waterslide journey, they will Experience a journey though the Lost City of Atlantis. Based on a radio - wave system, the headsets know exactly where users are located on the slide and their views change based on a triangulation of electromagnetic-radiation wavelengths. With the introduction of the Atlantis immersive experience, however, guests on actual waterslides can now imagine being in completely different worlds. The Atlantis video is only the beginning of the adventures awaiting guests. Parks will have the opportunity to allow riders to choose different adventures - new concepts and films - every time they shoot down a tube.

Slide Group	Name	Dimensions	Description
Extreme Slides	Wave Slide	(500x3000mm)	Our uphill ride is the Wave Slide. One of ourhigh-speed rides that offer screams, adrenaline and fun. Engineered for maximum safety "Wave Slide" delivers the highest level of ride performance. This ride is a breathtaking experience and it provides fun for all your guests. After just one ride, you will keep rushing back.





Slide Group	Name	Dimensions	Description
Speed Slide	Looping Rocket	80,43 m.	Looping Rocket is a high adrenaline ride. Ready to release yourself? Then get ready for one of the highest drops you can experience.




Slide Group	Name	Dimensions	Description
Racer	Windigo	38,87 m Ø825mm) + (49 m Ø825mm) + (2x650x900mm) 46,23 m.	Windigo is a sophisticated, thrill ride that begins with enclosed aquatube slides that transforms into high speed multiracer lanes. This award winning high end-design and engineering ride offers a visual feast.

Slide Group	Name	Dimensions	Description
Body Slides	Aqua Tube	(Ø825mm) 84,34 m	If you are a beginner and want to experience a short and a fast ride, choose Aquatube. The visual and auditory effects can be planned and added to create a visual harmony that your guests will never forget.










Slide Group	Name	Dimensions	Description
Body Slides	Aquatube	Ø825mm) 125 m	If you were a beginner and want to experience a bit more short and a fast ride, choose Aquatube. The visual and auditory effects can be planned and added to create a visual harmony that your guests will never forget.


Slide Group	Name	Dimensions	Description
Body Slide	Racer Body Slide	(700x1000 mm) 108,9 m.	Starting with enclosed twister slides and transforming into the high speed racer lane with high speed mat racer.



Technical Specifications	B8
Specifications Heights	12.30 m
Pool Area (sqmt)	675

Features

realures	
Waterfall Jet	4
Water Gun	19
Water Mill	4
Umrellla Jet	1
Tipping Bucket	1
Net Bridge	1
Water Volcano	1
Interactive Arching Jets	3
Pull Rope	3
Spinning Cylinder	1
Interactive Tippy Bucket	12
Tippy Bucket	4
Floor Jets	5
Daisy Shower	3
Fish Bucket	1
Waterslides	6
TOTAL	69



B8 – Water Play Structure

Our play structures invite you to create your fun your way! Tipping buckets, slides, net climbs, water cannons and water all around, our play structures are surely the center of fun. Children will love it for sure, but they will not be alone. You will love this entertainment as much as they do.

Studies show, that children learn best when allowed to actively explore in an environment that is fun and appeals to their natural curiosity and desire to learn. Our play structures are there for the kids to serve his purpose as well. We provide an environment where children are free to move, play and explore safely. Our play structures are available in different sizes, colors and different themes. Just choose one. You will be delighted with the results.







Splash Bucket

is a one-to-one interactive splash game tests players to see who has the fastest reaction.


Participants must tap the buttons as fast as they can when they light up. Players can have fun attempting to beat their opponent and splashing them with nozzles embedded in the module, and with a big splash at the end of the game.

Splash Cabin

is water powered interactive game. Competition gets players wet as they battle against animated opponents in first-ever Splash Cabin attraction. Splash Cabin is a unique game that allows two players to engage in a fun, water-fueled battle with animated competitors using an interactive screen.

Score points by hitting moving targets while trying to avoid being hit themselves by waterjets shooting from screen-embedded nozzles. Earn points for hitting targets, and the loser is doused with a water-splash surprise.





- There are scoreboards on racer slides.
- All slides are engineered for maximum safety.
- Every slide has traffic light systems and safety automation for extra safety.